

# **DS-1695ZJ**

**Wall Mount Bracket for** 

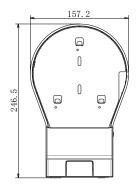
**PTZ Camera** 

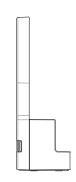


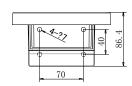
### Features:

- Aluminum alloy and Plastic material with surface spray treatment
- Hikvision white

### **Dimension:**







## **Order Model:**

DS-1695ZJ

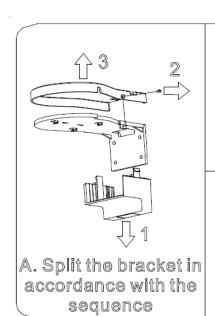
## Parameter:

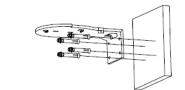
Model	DS-1695ZJ
	Wall Mount Bracket for
Parameters	PTZ Camera
Appearance	Hikvision White
Material	Aluminum alloy + Plastic
Dimension	246×86×157mm
Weight	450g

### Notice:

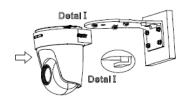
- The bracket should be installed on flat wall
- The wall must be capable of supporting over 3 times as much as the total weight of the camera and the mount.
- The maximum load capacity of the bracket is 4.5KG

## **Installation Step:**

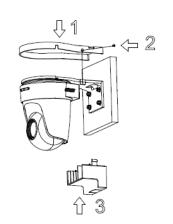




B. Install the main body of the bracket to the wall



C. Install the camera to the main body of bracket



D. Install other parts of the bracket in sequence

Note: The actual dome camera may vary from the picture above.