

# **DS-1292ZJ**

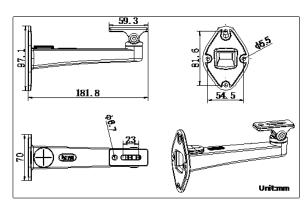
Indoor/Outdoor Wall Mount Bracket



#### **Features:**

- Aluminum alloy material with surface spray treatment
- The bracket has built-in outlet hole
- Camera soleplate has sponge mat
- Camera soleplate is rotatable

#### **Dimension:**



# **Order Model:**

DS-1292ZJ

## Parameter:

Model	DS-1292ZJ
	Wall Mount Bracket for
Parameters	Box Camera
Appearance	Hik White
Application	For box, bullet and zoom camera
Material	Aluminum alloy
Angle adjustment	Horizontal: 360°; Vertical: -45° ~45°
Dimension	70×97.1×181.8mm
Weight	201g
Accessories	DS-1275ZJ(Vertical Pole mount bracket)


## Notice:

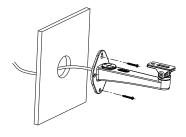
- Notice the color of bracket.
- The bracket should be installed on flat wall.
- The diameter of outlet hole must be less than 6.5mm.
- The wall must be capable of supporting over 3 times as much as the total weight of the camera and the mount.
- The maximum load capacity of the bracket is 2KG.

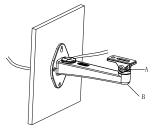
# **Installation Step:**

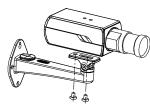
① Choose the proper wall

2 Complete bracket installation, threading, adjust direction of pedestal



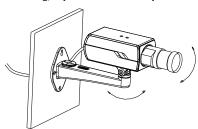






Note: A is tilt adjustment screw, B is pan adjustment screw.

4 Wiring, adjust the screws to adjust the camera's direction.



Note: The actual box camera may vary from the picture above.